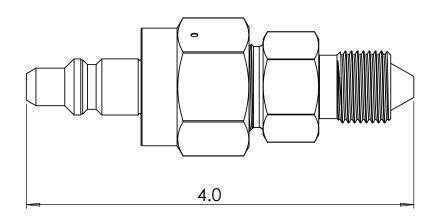
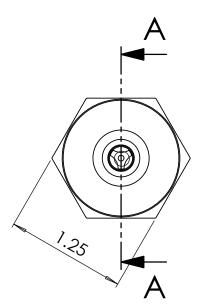


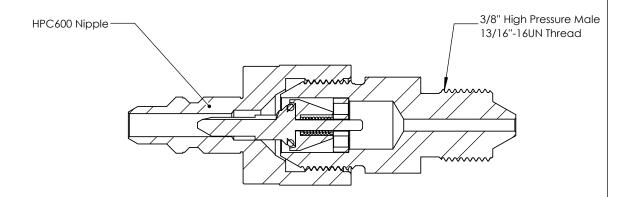
REPRODUCTION IN PART OR AS A WHOLE WITHOUT THE WRITTEN PERMISSION OF

ULTRA PRESSURE COMPONENTS IS

PROHIBITED.







SECTION A-A

		UNLESS OTHERWISE SPECIFIED:
	REVISION NOTES AND DATES	ALL DIMENSIONS ARE IN INCHES TOLERANCES AS FOLLOWS: 1 PLACE DECIMAL (.0): ±.030 2 PLACE DECIMAL (.00): ±.020 3 PLACE DECIMAL (.000): ±.010 ANGLES: ±2°
		SURFACE FINISH: 63RMS BREAK ALL FDGES: .010015
PROPRIETARY AND CONFIDENTIAL		FILLETS & ROUINDS: R.015 - 0.30
THE INFORMATION CONTAINED IN THIS DRAWING IS THE SOLE PROPERTY OF ULTRA PRESSURE COMPONENTS. ANY		THREADS UNIFIED CLASS 2A - 2B CHAMFER THREADS 45° TO ROOT

):		NAME	DATE
	DRAWN	MH	03/12/2025
	CHECKED	KH	03/12/2025
	DATE STARTED IN PRODUCTION:		

03/12/2025

ULTRA PRESSURE COMPONENTS HOUSTON, TX

TITLE:

HPC600 Nipple x 3/8" HP Male 30,000 psi

SIZE DWG. NO. HPC600-2-6HM REV

SCALE: 1:1

SHEET 1 OF 1 WEIGHT: 0.64

30° CHAMFER IS OPTIONAL

FOR MALE THREADS ONLY